


normann

Furniture for a new era

The design is well-proportioned, the lines are sharp and the feel is contemporary. Expressing a sophisticated calmness that invites the sitter to pure and unreserved relaxation, Era demonstrates the art of refined proportions. A design in which the interaction between soft curves and straight lines is done just right. An incredibly strong construction makes the Era series well-suited for commercial spaces. The same level of care proceeds to the upholstering and stitching, which are carried out with the utmost artisanal precision to flawlessly dress the sleek silhouettes. With its streamlined design and high quality, Era is designed to transcend generations.



normann

Collection Overview



Era Lounge Chair low wood H: 77 x L: 72 x D: 75 x SH: 40 cm



Era Lounge Chair high wood H: 103 x L: 72 x D: 80 x SH: 40 cm



Era Footstool wood H: 39 x L: 53 x D: 42 x SH: 39 cm



Era Lounge Chair low steel, chrome H: 77 x L: 72 x D: 75 x SH: 40 cm



Era Lounge Chair high steel, chrome H: 103 x L: 72 x D: 80 x SH: 40 cm



Era Footstool steel, chrome H: 39 x L: 53 x D: 42 x SH: 39 cm



Era Lounge Chair low swivel aluminum H: 77 x L: 83 x D: 83 x SH: 40 cm



Era Lounge Chair high swivel aluminum H: 103 x L: 83 x D: 83 x SH: 40 cm

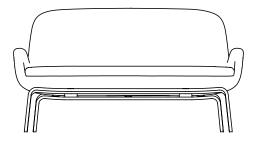


Era Footstool swivel aluminum H: 39 x L: 53 x D: 42 x SH: 39 cm

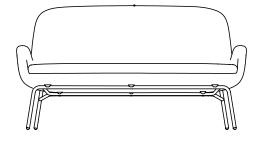
normann

COPENHAGEN

Collection Overview



Era Sofa wood H: 78 x L: 145 x D: 77 x SH: 41 cm



Era Sofa steel, chrome H: 78 x L: 145 x D: 77 x SH: 41 cm



Product Facts

Description

Era combines modern production techniques with traditional furniture craftsmanship in a timeless and characterful design. The Era series includes a high and low version of lounge chairs, a 2 seater sofa and a footstool with multiple base types for a great variety.

Designer / Year Of Design

Simon Legald / 2014

Material

Shell: Hard molded PU foam with steel reinforcement Cushion: Soft molded PU foam with upholstery Base: Powder coated steel, oak veneer, walnut veneer, chrome, lacquered oak veneer, aluminum, powder coated aluminum

Construction

The shell has a steel reinforcement for added strength. Era is delivered assembled. ▶

▶ Maintenance

Frequent vacuuming with a soft fitting is recommended both for textile and leather to preserve color and appearance.

Textile: Clean with textile or upholstery cleaner. Leather: Clean with damp cloth. Use the foam from warm water with soap flakes. Make sure only to use ecological or perfume-free soap flakes. Please be aware that sharp objects can leave marks. We recommend to check and tighten screws every 3-6 months.

Please make sure your choice of glides is suitable for the type of flooring. We recommend to check the glides every 3-6 months.

If worn down, please replace.

Accessories

Comes with PE glides. Felt glides can be purchased separately.

See Glides Overview.

Test

Era lounge chair steel & chrome
EN 1022:2005 and EN 16139:2013. Level 2
ANSI/BIFMA X5.4-2012
Era lounge chair wood
EN 1022:2005 and EN 16139:2013. Level 2
Era lounge chair swivel
EN 1022:2005 and EN 16139:2013. Level 2
Era sofa steel, chrome and wood
EN 1022:2005 and EN 16139:2013. Level 2



normann

Material Options

Wood legs









Oak

Steel legs





Swivel

Aluminum





Upholstery (all available in several colors)

Camira: Synergy, Main Line Flax, Aquarius, Oceanic and Yoredale

Kvadrat: Remix 3, Canvas, Steelcut Trio, Hallingdal, Divina, Divina MD, Divina melange, Fiord, Vidar, Sahco Elle, Sahco Zero

JAB: City Velvet Sørensen Leather: Ultra

The listed upholstery options come in a wide range of colors. See our Material Guide for color references.



normann

COPENHAGEN





normann copenhagen

Contact

Normann Copenhagen

Niels Hemmingsens Gade 12, 1153 Copenhagen, Denmark normann@normann-copenhagen.com +45 35 55 44 59



COPENHAGEN